## S.A.V.V.P.Samiti's SHRI ANNADANESHWAR ARTS, SCIENCE AND COMMERCE COLLEGE, NAREGAL-582119

# AQAR June 2011- May 2012

# The Annual Quality Assurance Report (AQAR) of the IQAC

All NAAC accredited institutions will submit an annual self-reviewed progress report to NAAC, through its IQAC. The report is to detail the tangible results achieved in key areas, specifically identified by the institutional IQAC at the beginning of the academic year. The AQAR will detail the results of the perspective plan worked out by the IQAC. (*Note: The AQAR period would be the Academic Year. For example, July 1, 2012 to June 30, 2013*)

## I. Details of the Institution

1.1 Name of the Institution	SHRI ANNADANESHWAR ARTS, SCIENCE AND COMMERCE COLLEGE, NAREGAL-582119
1.2 Address Line 1	ABBIGERI ROAD
Address Line 2	NAREGAL
City/Town	RON TALUKA, GADAG DISTRICT
State	KARNATAKA
Pin Code	582119
Institution e-mail address	sacnaregal70@gmail.com
Contact Nos.	08381-268222
Name of the Head of the Institutio	n:

Tel. No. with STD Code:	08381-268222					
Mobile:	9945403236					
Name of the IQAC Co-ordinator:	PROF S.G.KESHANNAVAR					
Mobile:	9739504869					
IQAC e-mail address:	sacnaregal70@gmail.com					
1.3 NAAC Track ID (For ex. MHCO	GN 18879)					
1.4 NAAC Executive Committee No. (For Example EC/32/A&A/143 da This EC no. is available in the rig of your institution's Accreditation	<i>ht corner- bottom</i>					
1.5 Website address:	sacnaregal.org					
Web-link of the AQAR:						
For ex. http://www.	.ladykeanecollege.edu.in/AQAR2012-13.doc					

#### 1.6 Accreditation Details

Sl. No. Cycle	Crada	CGPA	Year of	Validity	
51. INO.	Cycle	Grade	COPA	Accreditation	Period
1	1 <sup>st</sup> Cycle	В	74.30	2004	2009
2	2 <sup>nd</sup> Cycle	В	2.34	2011	2016
3	3 <sup>rd</sup> Cycle				
4	4 <sup>th</sup> Cycle				

1.7 Date of Establishment of IQAC :

DD/MM/YYYY

01-08-2003

2011-12

1.9 Details of the previous year's AQAR submitted to NAAC after the latest Assessment and Accreditation by NAAC (*(for example AQAR 2010-11submitted to NAAC on 12-10-2011)* 

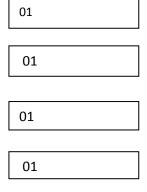
i. AQAR 2010-11 Submitted to NAAC 22-3-2017	
ii. AQAR_2011-12 Submitted to NAAC 22-3-2017	
iii. AQAR(DD/MM/YYYY)	
iv. AQAR(DD/MM/YYYY)	
1.10 Institutional Status	
University State 🗸 Central Deemed Private	
Affiliated College Yes 🖌 No	
Constituent College Yes No 🗸	
Autonomous college of UGC Yes No 🗸	
Regulatory Agency approved Institution Yes 🗸 No	
(eg. AICTE, BCI, MCI, PCI, NCI)	
Type of Institution Co-education  ✓ Men Women	
Urban Rural 🗸 Tribal	
Financial StatusGrant-in-aidImage: UGC 2(f)Image: UGC 12B	
Grant-in-aid + Self Financing Totally Self-financing	
1.11 Type of Faculty/Programme	
Arts 🖌 Science 🖌 Commerce 🖌 Law 🗌 PEI (Phys Edu)	
TEI (Edu) Engineering Health Science Management	
Others (Specify)	

1.12 Name of the Affiliating University (for the Colleges)

#### 1.13 Special status conferred by Central/ State Government-- UGC/CSIR/DST/DBT/ICMR etc

Autonomy by State/Central Govt. / University		]	
University with Potential for Excellence		UGC-CPE	
DST Star Scheme		UGC-CE	
UGC-Special Assistance Programme		DST-FIST	
UGC-Innovative PG programmes		Any other ( <i>Specify</i> )	
UGC-COP Programmes 2. IQAC Composition and Activit	ies		
	[		
2.1 No. of Teachers	05		
2.2 No. of Administrative/Technical staff	01		
2.3 No. of students	01		
2.4 No. of Management representatives	01		
2.5 No. of Alumni	01		

- 2. 6 No. of any other stakeholder and community representatives
- 2.7 No. of Employers/ Industrialists
- 2.8 No. of other External Experts
- 2.9 Total No. of members



12

2.10 No. of IQAC meetings held	03
2.11 No. of meetings with various stakeholders:	No. 01 Faculty 01
Non-Teaching Staff Students 01	Alumni 01 Others
2.12 Has IQAC received any funding from UGC	during the year? Yes No 🗸
If yes, mention the amount	
2.13 Seminars and Conferences (only quality related	ted)
(i) No. of Seminars/Conferences/ Workshop	s/Symposia organized by the IQAC

Total Nos.	1	International		National		State	Institution Level	~	
(ii) Themes	Wo	rkshop on revisio	on of	UG syllabus i	n Che	mistry			-

2.14 Significant Activities and contributions made by IQAC

- Participation seminar/conferences/workshops
- Students participation seminar/conferences/workshops
- Student participation in compitetions, cultural and sports.
- Proposal to UGC for MRP
- Effort to introduced optional English for BA

#### 2.15 Plan of Action by IQAC/Outcome

The plan of action chalked out by the IQAC in the beginning of the year towards quality

enhancement and the outcome achieved by the end of the year \*

Plan of Action	Achievements
Introducing optional English for BA	Management and LIC permission have
Introducing optional English for DA	been secured
Strengthening research culture	Ongoing MRP projects

\* Attach the Academic Calendar of the year as Annexure.

2.15 Whether the AQAR was p	laced in statutory bo	dy Yes 🗸	No
Management	Syndicate	Any other body	,
Provide the details of	of the action taken		

- Submission of proposals for MRPs
- Serious pursuit of introduction of optional English for BA
- Submission of completed MRPs.

# Criterion – I <u>I. Curricular Aspects</u>

1.1 Details about Academic Programmes

Level of the Programme	Number of existing Programmes	Number of programmes added during the year	Number of self-financing programmes	Number of value added / Career Oriented programmes
PhD	-	-	-	-
PG	-	-	-	-
UG	03	-	-	-
PG Diploma	-	-	-	-
Advanced Diploma	-	-	-	-
Diploma	-	-	-	-
Certificate	-	-	-	-
Others	-	-	-	-
Total	03	-	-	-
Interdisciplinary	_	-	-	-
Innovative	-	-	-	-

1.2 (i) Flexibility of the Curriculum: CBCS/Core/Elective option / Open options (ii) Pattern of programmes:

Semester That

T**FiaMerat**er

Num

1.3 Feedback from stakeholders* (On all aspects)	Alumni	~	Parents	~	Employers	Students	✓	
Mode of feedback :	Online		Manual	~	Co-operating	g schools (for Pl	EI)	

\*Please provide an analysis of the feedback in the Annexure

1.4 Whether there is any revision/update of regulation or syllabi, if yes, mention their salient aspects.

- Updating and revision of syllabi are formed by affiliating university.
- Our faculty members of various subjects contribute curriculum designing

#### 1.5 Any new Department/Centre introduced during the year. If yes, give details.

No

# Criterion – II

# 2. Teaching, Learning and Evaluation

2.1 Total No. of	Total	Asst. Professors	Associate Professors	Professors	Others
permanent faculty	28	05	19	-	04
2.2 No. of permanent faculty with Ph.D.		0. 04			

2.3 No. of Faculty Positions Recruited (R) and Vacant (V) during the year

	As	sst.	Asso	ciate	Professors		Others		Total	
V)	Professors Prof		Profes	ssors						
• )	R	V	R	V	R	V	R	V	R	V
	05	18	19	-	-	-	04	-	28	18

2.4 No. of Guest and Visiting faculty and Temporary faculty 10

2.5 Faculty participation in conferences and symposia:

No. of Faculty	International level	National level	State level
Attended		06	04
Presented papers	-	-	-
Resource Persons	-	-	-

2.6 Innovative processes adopted by the institution in Teaching and Learning:

- Institution conducts tutorial classes for slow learners. Wherever necessary
- For advanced learners the faculty encourages in presentation of papers, research project etc.
- Innovative methods of teaching like use of smart board classrooms.
- Conduct study tours industrial visits, etc.

#### 2.7 Total No. of actual teaching days

during this academic year

188

- 2.8 Examination/ Evaluation Reforms initiated by the Institution (for example: Open Book Examination, Bar Coding, Double Valuation, Photocopy, Online Multiple Choice Questions)
  - As the college is affiliated Karnataka University Dharwad examination were conducted as per the direction of Registrar (Evaluation) KUD.
  - Internal assessment was made conducting two tests.
  - The IA marks of candidates were reported to the KUD

as member of Board of Study/Faculty/Curriculum Development workshop

#### 2.10 Average percentage of attendance of students

75%

#### 2.11 Course/Programme wise

distribution of pass percentage :

Title of the Programme	Total no. of students		Γ	Division		
1108.000	appeared	Distinction %	I %	II %	III %	Pass %
BA	72	22	11	35	-	94.4%
BSc	53	41	11	-	-	98.1%
BCom	26	10	14	1	-	96.1%

2.12 How does IQAC Contribute/Monitor/Evaluate the Teaching & Learning processes :

- IQAC is the guiding force in enhancing the quality of education.
- IQAC helps to obtain feedback from stake holders.
- IQAC helps the faculty members and students to uplift the knowledge by presenting the papers in various conferences.

2.13 Initiatives	undertaken	towards	facultv	development
			1000 0010 )	a cic prine inc

Faculty / Staff Development Programmes	Number of faculty benefitted
Refresher courses	01
UGC – Faculty Improvement Programme	
HRD programmes	
Orientation programmes	02
Faculty exchange programme	
Staff training conducted by the university	
Staff training conducted by other institutions	
Summer / Winter schools, Workshops, etc.	03
Others	

#### 2.14 Details of Administrative and Technical staff

Category	Number of	Number of	Number of	Number of
	Permanent	Vacant	permanent	positions filled
	Employees	Positions	positions filled during the Year	temporarily
Administrative Staff	16	17	-	04
Technical Staff	-	-	-	-

# Criterion – III

# 3. Research, Consultancy and Extension

3.1 Initiatives of the IQAC in Sensitizing/Promoting Research Climate in the institution

- Our college has research committee
- To prepare plans for submission of proposal for MRPs
- The staff and students are encouraged to undertake research project
- The committee encourages faculty members to undertake Ph.D degrees.

#### 3.2 Details regarding major projects

	Completed	Ongoing	Sanctioned	Submitted
Number	-	-	-	-
Outlay in Rs. Lakhs	-	-	-	-

#### 3.3 Details regarding minor projects

	Completed	Ongoing	Sanctioned	Submitted
Number	-	01	04	-
Outlay in Rs. Lakhs	-	-	439000/-	

#### 3.4 Details on research publications

	International	National	Others
Peer Review Journals	-	-	-
Non-Peer Review Journals	-	-	-
e-Journals	-	-	-
Conference proceedings	-	-	-

3.5 Details on Impact factor of publications:

Average

h-index

Nos. in SCOPUS

3.6 Research funds sanctioned and received from various funding agencies, industry and other organisations

Nature of the Project	Duration Year	Name of the funding Agency	Total grant sanctioned	Received
Maiananaiaata	1 Cal	Tununing Agency	sanctioneu	
Major projects	-	-	-	-
Minor Projects	2011	UGC	439000	439000
Interdisciplinary Projects	-	-	-	-
Industry sponsored	-	-	-	-
Projects sponsored by the University/ College	-	-	-	-
Students research projects (other than compulsory by the University)	-	-	-	-
Any other(Specify)	-	-	-	-
Total	-	-	-	-

3.7 No. of books published i) W	ith ISBN No.	- C	Chapters in H	Edited Bo	ooks _		
ii) Wi 3.8 No. of University Departments	ithout ISBN No						
UGC-	SAP _	CAS _	DS	T-FIST	-		
DPE	-		DE	3T Scher	ne/funds -		
3.9 For colleges Autono INSPI		CPE - CE -		BT Star S	(creasify)	College Fun	d
3.10 Revenue generated through c	onsultancy	-					4
3.11 No. of conferences	Level	International	National	State	University	College	
organized by the Institution	Number Sponsoring agencies	-	-	-	-	-	
3.12 No. of faculty served as expe	rts, chairperson	is or resource p	bersons	02			
3.13 No. of collaborations	Internation	nal _ Na	ational _		Any other	-	
3.14 No. of linkages created durin	g this year	-					
3.15 Total budget for research for	current year in	lakhs :					
From Funding agency	From I	Management o	f University	/College	; _		
Total -							
3.16 No. of patents received this	year Type	of Patent		Nui	nber		
	National		Applied Granted		-		
	Internati	onal A	Applied		-		
	Internati	(	Granted Applied		-		
	Commen	rc19116ed	Granted		-		
3.17 No. of research awards/ recog Of the institute in the year	gnitions recei	ved by faculty	and researc	h fellows	8		

Total	International	National	State	University	Dist	College
-	-	-	-	-	-	-

3.18 No. of faculty from the Institution who are Ph. D. Guides	
and students registered under them	
3.19 No. of Ph.D. awarded by faculty from the Insti	itution _
3.20 No. of Research scholars receiving the Fellows	ships (Newly enrolled + existing ones)
JRF - SRF - F	Project Fellows Any other
3.21 No. of students Participated in NSS events:	
	University level 02 State level -
	National level International level
3.22 No. of students participated in NCC events:	
	University level _ State level _
	National level 03 International level -
3.23 No. of Awards won in NSS:	
	University level _ State level _
	National level International level
3.24 No. of Awards won in NCC:	
	University level State level
	National level International level
3.25 No. of Extension activities organized	
University forum - College for	rum -
NCC - NSS	02   Any other
<ul><li>3.26 Major Activities during the year in the sphere</li><li>Responsibility</li></ul>	of extension activities and Institutional Social .
<ul><li>City sanitation</li><li>Pulse - polio</li></ul>	

• Aids Awareness camp

# Criterion – IV 4. Infrastructure and Learning Resources

4.1 Details of increase in infrastructure facilities:

Facilities	Existing	Newly created	Source of Fund	Total
Campus area	7.75	3.95		11.7
Class rooms	26			26
Laboratories	06	-		06
Seminar Halls	-	-		-
No. of important equipments purchased $(\geq 1-0 \text{ lakh})$ during the current year.				
Value of the equipment purchased during the year (Rs. in Lakhs)	62815			62815
Others				

### 4.2 Computerization of administration and library

Fully computerised
--------------------


#### 4.3 Library services:

	Existing		Newly added		Total	
	No.	Value	No.	Value	No.	Value
Text Books	33191	1682494	421	50000	33612	1732494
Reference Books	19660	406050	800	92364	20460	498416
e-Books	-	-	-	-	-	-
Journals	44	19050	-	-	44	19050
e-Journals	-	-	-	-	-	-
Digital Database	-	-	-	-	-	-
CD & Video	07	1043	-	-	07	1043
Others (specify)	-	-		-	-	-

#### 4.4 Technology up gradation (overall)

	Total Computers	Computer Labs	Internet	Browsing Centres	Computer Centres	Office	Depart- ments	Others
Existing	45	01	Yes	-	-	-	-	E-Lib Soft
Added	05	-	-	-	-	-	-	ware
Total	50	01	Yes	-	-	-	-	

- 4.5 Computer, Internet access, training to teachers and students and any other programme for technology upgradation (Networking, e-Governance etc.)
  - Computer access to students, teachers
  - Networking LAN
- 4.6 Amount spent on maintenance in lakhs :
  - i) ICT
  - ii) Campus Infrastructure and facilities
  - iii) Equipments
  - iv) Others



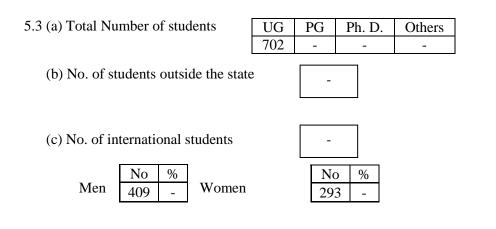
# Criterion – V 5. Student Support and Progression

5.1 Contribution of IQAC in enhancing awareness about Student Support Services

- Website and prospectus
- Admission notice and prospectus
- Notice
- Through PPts on various occasions.

5.2 Efforts made by the institution for tracking the progression

- Through alumni association activities / meetings.
- Through social media



Ge <b>5j</b> gral	40	43	I A Stear Physically	<b>F</b> ø <b>4</b> 31	Ge719ral	5¢	<b>\$1</b> 0Th <b>&amp;B12</b> CearPhysically	7021
	Challenged					Challenged		

Demand ratio Dropout %

5.4 Details of student support mechanism for coaching for competitive examinations (If any)

		NIL					
No	. of students bene	eficiaries				-	
5.5 No. o	f students qualifi	ed in these exa	minations				
NET		SET/SLET		GATE		CAT	
IAS/I	IPS etc	State PSC		UPSC		Others	
5.6 Detai	ls of student cour	nselling and ca	reer guida	nce			
•	Our faculty me Counseling an				-	mission to currier gui	dance
Ν	lo. of students be	nefitted	150				
5.7 Detai	ls of campus plac	ement					
		On camp	us			Off Campus	
	Number of Organizations Visited	Number of S Particip		Numb Students		Number of Students	Placed
						_	
	-	-		-		-	
5 8 Detai	- ls of gender sense	-	ammes	-		-	
5.8 Detai	- ls of gender sens			- womens d	av celebra	ation	
5.8 Detai	- ls of gender sensi	- itization progra We have co		- womens d	ay celebra	ation	
	- ls of gender sensi ents Activities			- womens d	ay celebra	ation	
5.9 Stude	ents Activities	We have co	onducted v				
		We have co	onducted v				
5.9 Stude	ents Activities	We have co	nducted v		l other eve		
5.9 Stud	ents Activities No. of students	We have co	nducted v	Games and	l other eve	ents	
5.9 Stud	ents Activities No. of students	We have co	n Sports, C	Games and	l other eve	ents	
5.9 Stud	ents Activities No. of students State/ Univers	We have co	onducted v n Sports, C 1 Nat	Games and	l other eve	ents	

14

State/ University level	National level	l	International level					
5.9.2 No. of medals /awards won by students in Sports, Games and other events								
Sports : State/ University level	National leve	el	International level					
Cultural: State/ University level	National leve	el	International level					
5.10 Scholarships and Financial Sup	pport							
		Number of students	f Amount					
Financial support from i	nstitution							
Financial support from g	government	560	1475402					
Financial support from o	other sources	31	60315					
Number of student International/ National r								
5.11 Student organised / initiative	S							
Fairs : State/ University level	National leve	I 🗌	International level					
Exhibition: State/ University level	National level		International level					
5.12 No. of social initiatives unde	rtaken by the students							

5.13 Major grievances of students (if any) redressed:

• There are absolutely no grievances in the college.

# **Criterion – VI**

# 6. Governance, Leadership and Management

6.1 State the Vision and Mission of the institution

#### Our Vision


We wish to be trendsetters in imparting Excellent Education in various fields for the rural student community and thereby, wish to serve our great nation.

#### Our Mission

Providing a firm foundation to the career of the students for a dedicated and committed service, through excellence in teaching and endeavour for perfection **Objectives** 

- Providing higher education to the rural, poor and downtrodden students of the area
- Facilitating the all-round development of the personality of students.
- Encouraging the meritorious students through additional facilities.
- Generating self-employment opportunities for our students.
- Inculcating scientific thinking towards adapting modern technology in education
- Creating social responsibility and awareness among the students towards the preservation of natural ecology and social environment.
- Creating pleasant environment to achieve excellence in curricular co-curricular and extra curricular activities..

6.2 Does the Institution has a management Information System



6.3 Quality improvement strategies adopted by the institution for each of the following:

6.3.1 Curriculum Development

- Faculty members are in BOS
- Staff members participate in workshops
- Feed back from curriculum by stake holders

#### 6.3.2 Teaching and Learning

- Preparation of teaching plan/academic calander
- Use of advanced method of teaching.
- Participation in seminar/workshop/conferences

#### 6.3.3 Examination and Evaluation

Continuous Evaluation regarding the performance of students through tests, Seminars and their participation in learning process

#### 6.3.4 Research and Development

- Research committee promotes research culture.
- Faculty members undertake MRP
- Research publication.

#### 6.3.5 Library, ICT and physical infrastructure / instrumentation

Career related books / guidance/ paper clippings / Counselling / equipments / Internet Service is provided in the Library.

6.3.6 Human Resource Management

• The institution and its employees are being managed by management and government. It enhances efficiency of these employees and sustains the quality ultimately. It helps the stakeholders. The institution encourages the faculty to undergo training. Non-teaching staff also encouraged to undergo Training

6.3.7 Faculty and Staff recruitment

The institution follows a systematic procedure for faculty and staff recruitments. The principal forwards staff requirement proposal to the management. The management advertises in the local daily. The application received are short listed and called for an interview.

6.3.8 Industry Interaction / Collaboration



Well Communicated admission process with course features highlighted through news papers, Personal Visits, Reservations are strictly followed as per the state government

--

6.4 Welfare schemes for	Teaching	
o. i wentite senemes for	Non	Employee's Co-operative credit
	teaching	society
	Students	Health Check-up

6.5 Total corpus fund generated

NIL

Yes

6.6 Whether annual financial audit has been done

✓	No	
---	----	--

6.7 Whether Academic and Administrative Audit (AAA) has been done?

Audit Type	Ex	ternal	Int	ernal
	Yes/No	Agency	Yes/No	Authority
Academic	Yes	KUD & NAAC	Yes	College Management
Administrative	Yes	JDCE & AG	Yes	Management Audit
Does the University/ Au	tonomous Colleg	e declares results wit	thin 30 days?	
Fe	or UG Programme	es Yes	No 🗸	
Fo	or PG Programme	s Yes	No 🖌	

6.9 What efforts are made by the University/ Autonomous College for Examination Reforms?

NA
----

6.10 What efforts are made by the University to promote autonomy in the affiliated/constituent colleges?

NA

6.11 Activities and support from the Alumni Association

Periodical - Meetings, Discussion regarding the development of the institution

6.12 Activities and support from the Parent – Teacher Association

Periodical – Meetings

6.13 Development programmes for support staff

Deputation for Training Programme like E – Payroll, HRMS etc.,

6.14 Initiatives taken by the institution to make the campus eco-friendly

- Existence of Eco-Club
- Awareness Programmes

# **Criterion – VII**

6.8

## 7. Innovations and Best Practices

7.1 Innovations introduced during this academic year which have created a positive impact on the

functioning of the institution. Give details.

- Increase of awareness regarding need for computer learning.
- Academic audit body (AAB)
- Faculty motivated students to participate and present papers in seminar / workshop.
- Research activities by students.
- Regular blood donation camps.
- Provision of Wi-Fi facilities.
- One time book facility for physically challenged students
- Special tests to students who participate in Sports & Cultural activity relating to IA Tests and Practical exams with prior permission of university.
- Maintenance of 'Absentee numbers list to ensure regularity'.
- Swatcha Bharat Abhiyan at least once in a month
- Employees' Co-Operative Society.

7.2 Provide the Action Taken Report (ATR) based on the plan of action decided upon at the beginning of the year

- Remedial classes conducted for slow learners
- Cleanliness Programmes by NSS Unit conducted
- Awareness Programmes through Eco-Club organized

7.3 Give two Best Practices of the institution (please see the format in the NAAC Self-study Manuals)

- Uniform dress code for UG programme
- Institutional outreach activities

#### \*Provide the details in annexure (annexure need to be numbered as i, ii,iii)

7.4 Contribution to environmental awareness / protection

- Clean Campus Drive
- Eco-club activities
- Waste disposer
- Garden Maintanance

7.5 Whether environmental audit was conducted?

✓ No	No No
------	-------

Γ

Yes

7.6 Any other relevant information the institution wishes to add. (for example SWOT Analysis)

	•	Transparent academic policy. Motivation for career advancement Increasing in strength of students	
S.A.COLL			Page

#### 8. Plans of institution for next year

- Construction of auditorium hall
- To start optional English for BA
- Improving a learning methodology by adopting advanced technology
- Encouraging the staff and students to take up research activity
- Encouraging the student to participate in the co-curricular, extra currigular activities

Name Prof S.G.Keshannavar

Name Dr A.R.Sajjan

Signature of the Coordinator, IQAC

Signature of the Chairperson, IQAC

\*\*\*

#### ANNEXURE-I

Academic Calendar -2011-2012

Month	"Calendar of Events"
June-2011	* Commencement of Academic Year 2011-12.

01.06.2011	
01.06.2011	* Admission Process for UG B.A, B.Sc, B.Com Students.
to	* Display of Time Table
30.06.2011	* First Meeting of the Staff members (Teaching & Non Teaching)
	* Check out Academic and Non activities activities.
	* Formation of Various Committee and nomination of Chairman
	and members of Various Committees Class Teachers.
	* Preparation for Annual Plan for Academic Activities.
	* Selection and training of cadets for "Republic Day"
July-2011,	* Display of Final Time Table for all hence Programmes for the
01.07.2011	Academic Year 2011-12.
to	* Commencement of Regular classes in all ordnance with the
31.07.2011	final Time Table.
	* Sports Introduction Games.
	Valley ball, Kabbaddi, Athletics, Cricket, Ball badminton,
	Cross Country Race, Basket ball, Kho-Kho, Men & Women,
	Chess, Table Tennis,
	* Skill Practice for the Above Start Games.
	* NCC Enrollment of N C C I, II, III <sup>rd</sup> Year
	* Enrolment of NSS I <sup>st</sup> Year
	* Commencement of Secretaries and Class representatives.
	* I st Internal Assessment test.
	* Selection of Teams for Karnataka University Intercollegiate Tournaments 2011-12.
	* Seminars for B.A I, III & V Sem Students
<b>A</b>	* Worlds Population Day.
August-	* Commencement of Academic training for N.C.C. Training
2011,	Students
01.08.2011	* Submission of Admission list relevant document to Karnataka
to	University Dharwad.
31.08.2011	* Coaching for Selected Sports Person and Teams.
	* 15.08.2011 Celebration of Independence Day
	* Inaugural function of the College Unioin.
	* 2 nd Internal Assessment Test for B.A , B.Sc, B.Com Students
	* Conducting Seminars for B.A , B.Sc & B.Com Students.
	* Indoor Games Selection Teams.
	* Celebration of National Sports Day on 26.08.2011.
	* On 05.09.2011 Teachers Day Celebration
September-	* Coaching Camp for Athletics and Kho-Kho Team for Men &
2011,	Woman .
01.09.2011	* Celebration of World Literary Day 08.09.2011
to	* Coaching Camp for Womens Kabbaddi Team.
30.09.2011	* Celebration of World Ozone Day 16.09.2011
	* Organization of Karnataka University Inter College Women's
	Tournament Men Selection Teams.
	* Preparing the N C C Cadets for Annual Training Camp
	* Seminars for B.A, B.Sc, B.Com, Students.
•	

	* Association Functions.
	* First Meeting of Graveness & redressal cell.
	* Celebration of "Gandhi Jayanthi" on 02.10.2011
October-	* Annual Sports Meet Cum Selection for K.U. Inter College
2011	Athletics Meet for 2011-12.
01.10.2011	* Function of Planning Forum
to	* Cultural Activities (Debate, Quize, and Group Songs).
31.10.2011	* 16.10.2012 Last Working Day of the for First term
November-	* COMMENCEMENT OF Practical Exam B.A & B.Sc And
2011	U.G Exam B.A, B.Sc, B.Com Students.
01.11.2011 to	$(I^{St}, III^{rd} \& V^{th} Sem)$
31.11.2011	the second se
	* Communication of II, IV, & VI <sup>th</sup> Sem Classes
December-	* Celebration of N. C.C Day
2011,	* Celebration of World Human Rights Day 10.12.2011
01.12.2011	* Aids Awareness Day
to	* Out door Camp for NCC Cadets.
31.12.2011	* Educational and Industrial Tour for Students based on Syllabus.
	* Special Classes for Cadets Attending "B" & "C" Certificate
January-	Examination.
2012,	* 2 <sup>nd</sup> Meeting of Grievances as readressel Cell
01.01.2012	* Medical Check up Camp for Students.
to	* N.S.S Special Camp.
31.01.2012	* Republic Day Celebration on 26.01.2011.
	* I st Internal Test for II, IV & VI <sup>th</sup> Semester Students.
February-	* Valedictory Functions .
2012	* "B" & "C" Certificate Examination for N.C.C Cadets.
01.02.2012	* Celebration for N.C.C Camp Day.
to	* Seminar for B.A, B.Sc & B.Com Students.
28.02.2012	* N.S.S Valedictory Function s
	* Practical Examination for II, IV & VI Semester.
March-2012,	* Women's Day Celebration on 08.03.2012.
01.03.2012	* "Physically Handicap Day on 15.03.2012.
to	* Physical Handicap Day on 15.03.2011
31.03.2012	* Library And Science Departments State Verification on
April-2012,	* 04.04.2012 Last Working Day o& II, IV, & VI Semesters
01.04.2012 to	Examination of B.A, B.Sc, B.com Students
30.04.2012	
May-2012	* Commencement of Annual Examination.
L	

# ANNEXURE-II (a)

#### ANALYSIS REPORT OF THE FEEDBACK FROM THE STUDENTS ABOUT TEACHERS DURING-2011-12

Sl. No	Name of the staff	Knowledge base of the teacher (as perceived by you)	Communication skills	Sincerity/Commitment of the teacher	Interest generated by the teacher	Ability to interate course material with enironment/other issues, to proide a broader perspective	Ability to integrates content with other courses	Accessibility of the teacher in and out of the class	Punctuality and Professionalism	Teacher encouraged me to take responsibility for my skills and development	This teacher provided efficient opportunities provided efficient opportunities for me practice my skills
1	Dr. A R Sajjan	8.4	8.5	8.6	8.4	8.4	8.6	8.5	8.4	8.6	9.0
2	Prof. S V Patil	8.2	8.3	8.7	8.2	7.9	8.0	8.2	7.9	8.4	8.8
3	Prof. C I Maradimath	8.5	8.6	9.0	8.0	8.5	8.4	8.5	8.6	8.2	8.8
4	Prof. C G Hudedagaddi	8.8	8.0	8.5	8.5	8.4	8.8	8.4	8.5	8.5	8.6
5	Prof. S D Patil	8.9	8.6	8.0	8.8	8.2	8.9	8.2	8.9	9.0	8.9
6	Prof (Smt) G K Sarvamangala	8.5	8.9	8.4	8.6	8.5	8.9	8.4	8.8	8.2	8.8
7	Prof. B D Karadennvar	8.7	8.8	9.1	8.4	8.4	8.6	8.4	8.2	8.4	8.9
8	Dr. A K Nashi	8.9	8.4	8.7	8.5	8.6	8.4	8.5	8.9	8.8	9.0
9	Prof. R B Jadeyappanvar	8.5	8.5	8.8	8.5	8.6	8.4	8.2	8.6	8.4	8.9
10	Prof. R S Nilagund	8.5	8.4	8.1	8.4	8.2	8.5	8.3	8.5	8.2	8.7
11	Prof. S V Sankanoor	8.4	8.5	8.7	8.3	8.6	8.6	8.6	8.2	8.5	8.8
12	Prof. A V Radder	9.0	8.6	8.4	8.7	8.6	8.4	8.9	8.8	8.7	9.0
13	Prof. A J Handi	8.4	8.3	8.1	8.2	8.3	8.5	8.1	8.4	8.5	8.8
14	Prof. S H Kulkarni	8.8	8.2	8.3	8.4	8.3	8.4	8.2	8.3	8.4	8.5
15	Prof. S S Kanthi	8.6	8.3	8.4	8.3	8.8	8.2	8.4	8.2	8.3	8.8
16	Dr. A B Mangalure	8.3	8.6	8.3	8.4	8.8	8.3	8.5	8.4	8.4	8.7
17	Prof. M G Tuppad	8.9	8.4	8.2	8.4	8.4	8.6	8.2	8.3	8.4	8.8
18	Prof. K B Ilakal	8.5	8.5	8.9	8.8	8.4	8.8	8.8	8.7	8.8	8.8
19	Prof. M S Kulkarni	8.5	8.2	8.5	8.2	8.4	8.8	8.6	8.5	8.4	8.7
20	Prof. S G Keshannavar	8.4	8.3	8.4	8.3	8.8	8.5	8.8	8.3	8.4	8.9
21	Dr. M R Shivaram	8.0	8.4	8.5	8.3	8.4	8.6	8.8	8.4	8.8	8.5
22	Shri. S B Goudar	8.2	8.2	8.4	8.1	8.3	8.5	8.0	8.1	8.4	8.6
23	Shri V S Patil	8.2	8.4	8.2	8.5	8.8	8.3	8.8	8.6	8.2	8.5

## ANNEXURE-II (b)

# ANALYSIS REPORT OF THE FEEDBACK FROM THE ALUMNI ABOUT COLLEGE DURING 2011-2012

Samples	Very good	Good	Average	Poor	Total
College Environment	8.5	5	3	1	17.5
Quality of Teacher's	8.4	5	2	1	16.4
College Infrastructrure	8.5	4	1.5	1	15
College Cultural Activities	7	4	2	1	14
Seminars, Conferences, Management Fest	5	3.5	2	1	11.5
College Sports	7	4	1.5	1	13.5
Overall Performance of students	8	2	1.1	1	12.1
Total	52.4	27.5	13.1	7	100

ANNEXURE-II (c)

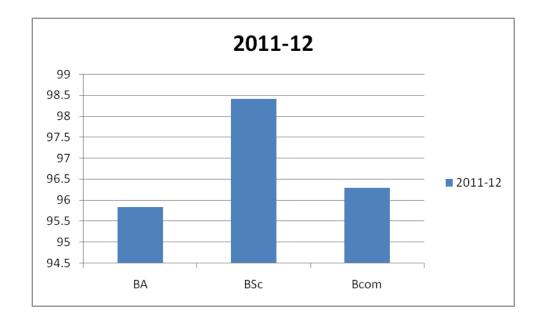
#### ANALYSIS REPORT OF THE FEEDBACK FROM THE PARENTS ABOUT COLLEGE. DURING THE YEAR 2011-2012.

Samples	Very Good	good	Average	Poor	Total
College Environment	8.2	5	2	1	16.2
Qulity of Teachers	8.5	4	2	1	15
College Infractructure	8.5	4	2	1.5	16
College Cultural Activities	7	5	2.3	1	15.3
Seminars, Conferences, Managrment Fest	6	3	2	1.5	12.5
College Sports	6	2.5	1.5	1	12
Overall Performance of Students	7	3	2	1	13
Total	51.2	26.5	13.8	8	100

ANNEXURE-II (d)

# FINAL YEAR RESULT ANALYSIS OF BA, BSc and B.Com

Acdemic Year	BA	BSc	Bcom
2011-12	95.83	98.41	96.29



### ANNEXURE-III

#### **BEST PRACTICE – 1**

- 1. Title of the Practice : Uniform dress code for UG programme
- 2. Objectives :
  - \* To promote equality amongst all the students.
  - \* Identification of to identify the same equality.

3. To Context : A uniform dress code reinforces students a pride in their own appearance. Issue

. of equality in all community health and safety are also factors that contribute to the . . . establishment of dress code.

- 4. The Practice : The institution has implemented uniform dress code for undergraduate
- . students since 8 years. The institution is pioneer in introducing this practice of dress code. The
- . cloath material for the dress code is made easily available to the students in the students
- . consumers society.

**5.** Evidence of success : With the implementation of this best practice of uniform dress code, no incidence of inequality has been reported.

6. Problems encountered and resources required : The major problem encountered was reluctance to wear uniforms by some of the students. However this challange was overcome by motivating the students about the positive impact of dress code and also by allowing the students to wear civil dress on every Thursday.

#### **BEST PRACTICE – 2**

- **1. Title of the Practice :** Institutional outreach activities
- 2. Objectives :
  - \* To bring awareness about health and hygine among students.
  - \* To deliver quality oval health core services.

**3.** To Context : The institution has society responsibility towards the students and society. Our college is situated in rural background. It promote the importance of health by creating awareness among the masser.

#### 4. The Practice :

- \* Organising free treatment.
- \* Active co-ordination with various government agencies with in the vicinity of the institute.
- \* Organising health check up camp in NSS camps.

#### 5. Evidence of success :

- \* The institute has good social standing among the community
- \* It has contributed to increase in health awareness.
- 6. Problems encountered : Coordination with various agencies a cumbersome process

#### 7. Resources required :

\* Department of health should be much needed to boost the outreach activities of the institution.