S.A.V.V.P.Samiti's SHRI ANNADANESHWAR ARTS, SCIENCE AND COMMERCE COLLEGE, NAREGAL-582119

AQAR June 2013- May 2014

The Annual Quality Assurance Report (AQAR) of the IQAC

All NAAC accredited institutions will submit an annual self-reviewed progress report to NAAC, through its IQAC. The report is to detail the tangible results achieved in key areas, specifically identified by the institutional IQAC at the beginning of the academic year. The AQAR will detail the results of the perspective plan worked out by the IQAC. (*Note: The AQAR period would be the Academic Year. For example, July 1, 2012 to June 30, 2013*)

I. Details of the Institution

1.1 Name of the Institution	SHRI ANNADANESHWAR ARTS, SCIENCE AND COMMERCE COLLEGE, NAREGAL-582119
1.2 Address Line 1	ABBIGERI ROAD
Address Line 2	NAREGAL
City/Town	RON TALUKA, GADAG DISTRICT
State	KARNATAKA
Pin Code	582119
Institution e-mail address	sacnaregal70@gmail.com
Contact Nos.	08381-268222
Name of the Head of the Institutio	n:

Tel. No. with STD Code:	08381-268222					
Mobile:	9945403236					
Name of the IQAC Co-ordinator:	PROF S.G.KESHANNAVAR					
Mobile:	9739504869					
IQAC e-mail address:	sacnaregal70@gmail.com					
1.3 NAAC Track ID (For ex. MHCO	GN 18879)					
1.4 NAAC Executive Committee No. (For Example EC/32/A&A/143 da This EC no. is available in the rig of your institution's Accreditation	<i>ht corner- bottom</i>					
1.5 Website address:	sacnaregal.org					
Web-link of the AQAR:						
For ex. http://www.	.ladykeanecollege.edu.in/AQAR2012-13.doc					

1.6 Accreditation Details

SI No. Cuolo	Crada	CGPA	Year of	Validity	
51. INO.	Sl. No. Cycle Grad	Grade	COPA	Accreditation	Period
1	1 st Cycle	В	74.30	2004	2009
2	2 nd Cycle	В	2.34	2011	2016
3	3 rd Cycle				
4	4 th Cycle				

1.7 Date of Establishment of IQAC :

DD/MM/YYYY

01-08-2003

2013-14

1.9 Details of the previous year's AQAR submitted to NAAC after the latest Assessment and Accreditation by NAAC ((for example AQAR 2010-11submitted to NAAC on 12-10-2011)

- i. AQAR 2010-11 Submitted to NAAC on 22-03-2017
- ii. AQAR 2011-12 Submitted to NAAC on 22-03-2017
- iii. AQAR 2012-13 Submitted to NAAC on 22-03-2017
- iv. AQAR_2013-14 Submitted to NAAC on 22-03-2017

University	State 🗸 Central 🗌 Deemed 🗌 Private 🦳
Affiliated College	Yes 🖌 No 🗌
Constituent College	Yes No 🗸
Autonomous college of UGC	Yes No 🗸
Regulatory Agency approved Insti	tution Yes 🖌 No
(eg. AICTE, BCI, MCI, PCI, NCI)	
Type of Institution Co-education	on 🖌 Men 🗌 Women
Urban	Rural 🖌 Tribal
Financial Status Grant-in-a	aid \checkmark UGC 2(f) \checkmark UGC 12B \checkmark
Grant-in-aic	I + Self Financing Totally Self-financing
1.11 Type of Faculty/Programme	
Arts 🗸 Science	Commerce Law PEI (Phys Edu)
TEI (Edu) Engineering	Health Science Management
Others (Specify)	

1.12 Name of the Affiliating University (for the Colleges)

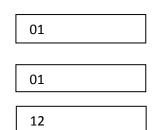
1.13 Special status conferred by Central/ State Government-- UGC/CSIR/DST/DBT/ICMR etc

Autonomy by State/Central Govt. / University]
University with Potential for Excellence		UGC-CPE
DST Star Scheme		UGC-CE
UGC-Special Assistance Programme		DST-FIST
UGC-Innovative PG programmes		Any other (<i>Specify</i>)
UGC-COP Programmes	•	
2. IQAC Composition and Activit	les	
2.1 No. of Teachers	05	
2.2 No. of Administrative/Technical staff	01	
2.3 No. of students	01	
2.4 No. of Management representatives	01	

01

01

- 2.5 No. of Alumni
- 2. 6 No. of any other stakeholder and community representatives
- 2.7 No. of Employers/ Industrialists
- 2.8 No. of other External Experts
- 2.9 Total No. of members



2.10 No. of IQAC meetings held 03				
2.11 No. of meetings with various stakeholders: No. Faculty				
Non-Teaching Staff Students 01 Alumni 01 Others				
2.12 Has IQAC received any funding from UGC during the year? Yes No 🖍				
If yes, mention the amount				
2.13 Seminars and Conferences (only quality related)				
(i) No. of Seminars/Conferences/ Workshops/Symposia organized by the IQAC				
Total Nos. 1 International National ✓ State Institution Level				
(ii) Themes Understanding Hypnosis and self hypnotism				
2.14 Significant Activities and contributions made by IQAC				
 Personality Development Programme Preparation and Submission of AQAR 				
2.15 Plan of Action by IQAC/Outcome				

The plan of action chalked out by the IQAC in the beginning of the year towards quality

enhancement and the outcome achieved by the end of the year \ast

Plan of Action	Achievements			
To undertake field work/study visit /Project /Survey	Accordingly study visit / project survey conducted			
To apply for major/minor Research Projects	MRP project completed			
* Attach the Academic Calendar of the year as Annexure.				

2.15 Whether the AQAR was placed in statutory body Yes 🗸 No

5 Whether the rigritt w			
Management	Syndicate	Any other body	
Provide the deta	ails of the action taken		
However , AQAR was	s briefed to the staff Mo	embers before submissic	n.

Criterion – I <u>I. Curricular Aspects</u>

1.1 Details about Academic Programmes

Level of the Programme	Number of existing Programmes	Number of programmes added during the year	Number of self-financing programmes	Number of value added / Career Oriented programmes
PhD	-	-	-	-
PG	-	-	-	-
UG	03	-	-	-
PG Diploma	-	-	-	-
Advanced Diploma	-	-	-	-
Diploma	-	-	-	-
Certificate	-	-	-	-
Others	-	-	-	-
Total	03	-	-	-
Interdisciplinary	-	-	-	-
Innovative	-	-	-	-

1.2 (i) Flexibility of the Curriculum: CBCS/Core/Elective option / Open options (ii) Pattern of programmes:

Semester That

T**FiaMerat**er

Num

1.3 Feedback from stakeholders* (On all aspects)	Alumni	~	Parents	~	Employers	Students	~]
Mode of feedback :	Online		Manual	~	Co-operating	g schools (for Pl	EI)	

*Please provide an analysis of the feedback in the Annexure

1.4 Whether there is any revision/update of regulation or syllabi, if yes, mention their salient aspects.

- Updating and revision of syllabi are formed by affiliating university.
- Our faculty members of various subjects contribute curriculum designing

1.5 Any new Department/Centre introduced during the year. If yes, give details.

No

Criterion – II

2. Teaching, Learning and Evaluation

2.1 Total No. of	Total	Asst. Professors	Associate Professors	Professors	Others
permanent faculty	21	05	12		04

03

2.2 No. of permanent faculty with Ph.D.

2.3 No. of Faculty Positions Recruited (R) and Vacant (V) during the year

ns (V)	Asst.		Associa	ite	Profes	sors	Others		Total	
	Professors		Professors							
(•)	R	V	R	V	R	V	R	V	R	V
	05	25	12	-	-	-	04	-	21	25

2.4 No. of Guest and Visiting faculty and Temporary faculty 18

2.5 Faculty participation in conferences and symposia:

No. of Faculty	International level	National level	State level
Attended	01	06	02
Presented papers	-	-	-
Resource Persons	-	-	-

2.6 Innovative processes adopted by the institution in Teaching and Learning:

- Institution conducts tutorial classes for slow learners. Wherever necessary
- Innovative methods of teaching like use of smart board classrooms.
- Organising seminars / Conferences / Workshops at National / State level
- Deputing teachers to participate and present papers in Seminars / Conferences and Workshops at National / State level

2.7 Total No. of actual teaching days

during this academic year

- 2.8 Examination/ Evaluation Reforms initiated by the Institution (for example: Open Book Examination, Bar Coding, Double Valuation, Photocopy, Online Multiple Choice Questions)
 - The IA marks of candidates were reported to the KUD
 - As the college is affiliated Karnataka University Dharwad examination were conducted as per the direction of Registrar (Evaluation) KUD.

192

Internal assessment was made conducting two tests.

2.9	No. of faculty members involved in curriculum
	restructuring/revision/syllabus development

04 -- --

as member of Board of Study/Faculty/Curriculum Development workshop

2.10 Average percentage of attendance of students

75%

2.11 Course/Programme wise

distribution of pass percentage :

Title of the Programme	Total no. of students		Γ	Division		
	appeared	Distinction	Ι	II	III	Pass %
BA	85	30	25	22	-	90.58%
BSc	60	51	08	01	-	100%
BCom	30	08	17	04	-	96.55%

2.12 How does IQAC Contribute/Monitor/Evaluate the Teaching & Learning processes :

- Periodical Staff meetings
- Work diary, Feedback and their participation and involvement in Teaching and Learning process
- Students performance evaluated through student profile, Results, Internal assessment tests, progression to higher education and employability
- 2.13 Initiatives undertaken towards faculty development

Faculty / Staff Development Programmes	Number of faculty benefitted
Refresher courses	01
UGC – Faculty Improvement Programme	
HRD programmes	
Orientation programmes	-
Faculty exchange programme	
Staff training conducted by the university	
Staff training conducted by other institutions	
Summer / Winter schools, Workshops, etc.	04
Others	

2.14 Details of Administrative and Technical staff

Category	Number of Permanent Employees	Number of Vacant Positions	Number of permanent positions filled during the Year	Number of positions filled temporarily
Administrative Staff	15	18	-	04
Technical Staff				

Criterion – III

3. Research, Consultancy and Extension

3.1 Initiatives of the IQAC in Sensitizing/Promoting Research Climate in the institution

- Our college has research committee
- Encouraging the staff to undertake Research activities- M.Phil. PhD.
- Motivating the Staff to undertake MRP funded by UGC.

3.2 Details regarding major projects

	Completed	Ongoing	Sanctioned	Submitted
Number	-	-	-	-
Outlay in Rs. Lakhs	-	-	-	-

3.3 Details regarding minor projects

	Completed	Ongoing	Sanctioned	Submitted
Number	-	04	-	-
Outlay in Rs. Lakhs	-	-	-	-

3.4 Details on research publications

	International	National	Others
Peer Review Journals	-	-	-
Non-Peer Review Journals	-	-	-
e-Journals	-	-	-
Conference proceedings	-	-	-

3.5 Details on Impact factor of publications:

Average

h-index

Nos. in SCOPUS

3.6 Research funds sanctioned and received from various funding agencies, industry and other organisations

Nature of the Project	Duration	Name of the	Total grant	Received
Nature of the Project	Year	funding Agency	sanctioned	
Major projects	-	-	-	-
Minor Projects	-	-	-	-
Interdisciplinary Projects	-	-	-	-
Industry sponsored	-	-	-	-
Projects sponsored by the	-	_	_	_
University/ College				
Students research projects	_	_	_	-
(other than compulsory by the University)				
Any other(Specify)	-	-	-	-
Total	-	-	-	-

3.7 No. of books published i) W	ith ISBN No.	-	Chapters in 1	Edited Bo	ooks _		
ii) W3.8 No. of University Department	ithout ISBN N s receiving fur						
UGC-	SAP _	CAS _		ST-FIST	-		
DPE	-		 D]	BT Scher	me/funds -		
3.9 For colleges Auton INSPI		CPE _		BT Star S	(anacify)	College Fun	d
3.10 Revenue generated through c	consultancy	-				onege run	<u>u</u>
				1 -	1		
3.11 No. of conferences	Level	Internationa	l National	State	University	College	
organized by the Institution	Number	-	-	-	-	-	
	Sponsoring agencies	-	-	-	-	-	
3.12 No. of faculty served as expe	erts, chairperso	ons or resource	persons	05			
3.13 No. of collaborations	Internatio	onal _ N	National _		Any other	-	
3.14 No. of linkages created durin	g this year	-			_		
3.15 Total budget for research for	current year in	n lakhs :					
From Funding agency	From	Management	of University	y/College	e _		
Total -						_	
3.16 No. of patents received this	year Type	e of Patent		Nu	mber		
_	- <u> </u>		Applied	1,4	-		
	Nation	aı	Granted	-			
	Interna	tional	Applied		-		
			Granted Applied		-		
	Comme	ercialised	Granted		-		
3.17 No. of research awards/ reco Of the institute in the year	gnitions rece	eived by facult	y and researc	ch fellow	s		

Total	International	National	State	University	Dist	College
-	-	-	-	-	-	-

3.18 No. of faculty from the Institution who are Ph. D. Guides
and students registered under them
3.19 No. of Ph.D. awarded by faculty from the Institution
3.20 No. of Research scholars receiving the Fellowships (Newly enrolled + existing ones)
JRF - SRF - Project Fellows - Any other -
3.21 No. of students Participated in NSS events:
University level
National level International level
3.22 No. of students participated in NCC events:
University level State level
National level 02 International level -
3.23 No. of Awards won in NSS:
University level
National level International level
3.24 No. of Awards won in NCC:
University level State level
National level International level
3.25 No. of Extension activities organized
University forum _ College forum _
NCC - NSS - Any other -
3.26 Major Activities during the year in the sphere of extension activities and Institutional Social .Responsibility
City sanitationAids Awareness camp

Plantation programmeFree medical camp

Criterion – IV 4. Infrastructure and Learning Resources

4.1 Details of increase in infrastructure facilities:

Facilities	Existing	Newly created	Source of Fund	Total
Campus area	11.7	-		11.7
Class rooms	26			26
Laboratories	06	-		06
Seminar Halls	01	-		01
No. of important equipments purchased $(\geq 1-0 \text{ lakh})$ during the current year.		3 Printers		0.023
Value of the equipment purchased during the year (Rs. in Lakhs)	816366			816366
Others				

4.2 Computerization of administration and library

Bio Metric in administration	
HRMS for Aided	

4.3 Library services:

	Existing		Newly	v added	Total		
	No.	Value	No.	Value	No.	Value	
Text Books	34085	1791013	551	81004	34636	1872017	
Reference Books	21145	578414	1540	198346	22685	776760	
e-Books	-	-	-	-	-	-	
Journals	44	19050	-	-	44	19050	
e-Journals	-	-	-	-	-	-	
Digital Database	-	-	-	-	-	-	
CD & Video	07	1043	-	-	07	1043	
Others (specify)	-	-	-	-	-	-	

4.4 Technology up gradation (overall)

	Total Computers	Computer Labs	Internet	Browsing Centres	Computer Centres	Office	Depart- ments	Others
Existing	55	01	Yes	-	-	-	-	E-Lib Tally
Added	-	-	-	-	-	-	-	Soft ware
Total	55	01	Yes	-	-	-	-	

4.5 Computer, Internet access, training to teachers and students and any other programme for technology upgradation (Networking, e-Governance etc.)

Bio Metric Soft ware training programme 4.6 Amount spent on maintenance in lakhs :

i) ICT	-
ii) Campus Infrastructure and facilities	
iii) Equipments	816366
iv) Others	
Total :	816366

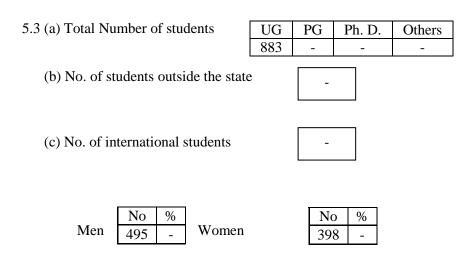
Criterion – V 5. Student Support and Progression

5.1 Contribution of IQAC in enhancing awareness about Student Support Services

Placement Assistance and guidance through placement Cell Institution provides support service through Grievance Redressal cell.

5.2 Efforts made by the institution for tracking the progression

- Alumni Meet
- Parents & Teachers meet



Ge&gral	55	\$ 9	IGD Year Physically	Bolt 2 1	Ge 53 ral	5 2	94 Th 6B4 earPhysically	B&3 1
			Challenged				Challenged	

Demand ratio Dropout %

5.4 Details of student support mechanism for coaching for competitive examinations (If any)

	Ν	NIL	
No. of students bene	ficiaries		
5.5 No. of students qualifie	d in these examinations	s	
NET	SET/SLET	GATE	CAT
IAS/IPS etc	State PSC	UPSC	Others
5.6 Details of student coun	selling and career guida	ance	
Career Guidar	nce for Students by Lo	ogic Computers D	harwad
No. of students be			
5.7 Details of campus place	ement		
	On campus		Off Campus
Number of Organizations Visited	Number of Students Participated	Number of Students Placed	Number of Students Placed
-	-	-	-
5.8 Details of gender sensi	tization programmes		
	We have conducted v	women's day celeb	ration
5.9 Students Activities			
	participated in Sports, (Games and other ev	vents
5.9 Students Activities5.9.1 No. of studentsState/ Universi		Games and other ev	vents
5.9.1 No. of students			

No. of students participated in cultural events

State/ University level	National level		International level	
5.9.2 No. of medals /awards wor	n by students in Sports, Ga	mes and oth	ner events	
Sports : State/ University level	National level		International level	
Cultural: State/ University level	National level		International level	
5.10 Scholarships and Financial Sup	pport			
		Number of students	Amount	
Financial support from i	nstitution			
Financial support from g	government	463	1035297	
Financial support from o	other sources	58	115000	
Number of student International/ National r				
5.11 Student organised / initiative	S			
Fairs : State/ University level	National level		International level	
Exhibition: State/ University level	National level		International level	
5.12 No. of social initiatives unde	rtaken by the students			

- 5.13 Major grievances of students (if any) redressed:
 - There are absolutely no grievances in the college.

Criterion – VI

6. Governance, Leadership and Management

6.1 State the Vision and Mission of the institution

Our Vision


We wish to be trendsetters in imparting Excellent Education in various fields for the rural student community and thereby, wish to serve our great nation.

Our Mission

Providing a firm foundation to the career of the students for a dedicated and committed service, through excellence in teaching and endeavour for perfection **Objectives**

- Providing higher education to the rural, poor and downtrodden students of the area
- Facilitating the all-round development of the personality of students.
- Encouraging the meritorious students through additional facilities.
- Generating self-employment opportunities for our students.
- Inculcating scientific thinking towards adapting modern technology in education
- Creating social responsibility and awareness among the students towards the preservation of natural ecology and social environment.
- Creating pleasant environment to achieve excellence in curricular co-curricular and extra curricular activities..

6.2 Does the Institution has a management Information System



6.3 Quality improvement strategies adopted by the institution for each of the following:

6.3.1 Curriculum Development

- Feed back from curriculum by stake holders
- Staff members participate in workshops
- Faculty members are in BOS

6.3.2 Teaching and Learning

- Participation in seminar/workshop/conferences
- Preparation of teaching plan/academic calander
- Use of advanced method of teaching.

6.3.3 Examination and Evaluation

• Continuous Evaluation regarding the performance of students through tests, seminars, Assignments.

6.3.4 Research and Development

- Research publication.
- Research committee promotes research culture.
- Faculty members undertake MRP

6.3.5 Library, ICT and physical infrastructure / instrumentation

Career related books / guidance/ paper clippings / Counselling / equipments / Internet Service is provided in the Library.

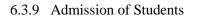
6.3.6 Human Resource Management

• The institution and its employees are being managed by management and government. It enhances efficiency of these employees and sustains the quality ultimately. It helps the stakeholders. The institution encourages the faculty to undergo training. Non-teaching staff also encouraged to undergo Training

6.3.7 Faculty and Staff recruitment

• The institution follows a systematic procedure for faculty and staff recruitments. The principal forwards staff requirement proposal to the management. The management advertises in the local daily. The application received are short listed and called for an

6.3.8 Industry Interaction / Collaboration



Well Communicated admission process with course features highlighted through news papers, Personal Visits, Reservations are strictly followed as per the state government

--

6.4 Welfare schemes for	Teaching	
0.4 Wentere senemes for	Non	Employee's Co-operative credit
	teaching	society
	Students	Health Check-up

6.5 Total corpus fund generated

NIL

Yes

6.6 Whether annual financial audit has been done

✓]	No	
-----	----	--

6.7 Whether Academic and Administrative Audit (AAA) has been done?

Audit Type	Ex	External		ernal
	Yes/No	Agency	Yes/No	Authority
Academic	Yes	KUD & NAAC	Yes	College Management
Administrative	Yes	JDCE & AG	Yes	Management Audit
Does the University/ Au	itonomous Colleg	e declares results wit	thin 30 days?	
Fe	or UG Programme	es Yes	No 🖌	
Fo	or PG Programme	s Yes	No 🗸	

6.9 What efforts are made by the University/ Autonomous College for Examination Reforms?

NA

6.10 What efforts are made by the University to promote autonomy in the affiliated/constituent colleges?

NA

6.11 Activities and support from the Alumni Association

Discussion regarding the development of the institution, Periodical - Meetings

6.12 Activities and support from the Parent – Teacher Association

Periodical – Meetings

6.13 Development programmes for support staff

Deputation for Training Programme like HRMS etc.,

6.14 Initiatives taken by the institution to make the campus eco-friendly

- Awareness Programmes
- Existence of Eco-Club

Criterion – VII

6.8

7. Innovations and Best Practices

7.1 Innovations introduced during this academic year which have created a positive impact on the

functioning of the institution. Give details.

- One time book facility for physically challenged students
- Provision of Wi-Fi facilities.
- Employees' Co-Operative Society.
- Faculty motivated students to participate and present papers in seminar / workshop.
- Research activities by students.
- Academic audit body (AAB)
- Regular blood donation camps.
- Special tests to students who participate in Sports & Cultural activity relating to IA Tests and Practical exams with prior permission of university.
- Increase of awareness regarding need for computer learning.
- Swatcha Bharat Abhiyan at least once in a month
- 7.2 Provide the Action Taken Report (ATR) based on the plan of action decided upon at the beginning of the year
 - Awareness Programmes through Eco-Club organized
 - Remedial classes conducted for slow learners
 - Cleanliness Programmes by NSS Unit conducted

7.3 Give two Best Practices of the institution (please see the format in the NAAC Self-study Manuals)

- Student support and progression
- Adoption Programme

*Provide the details in annexure (annexure need to be numbered as i, ii,iii)

7.4 Contribution to environmental awareness / protection

- Garden Maintenances
- Eco-club activities
- Waste disposer
- Clean Campus Drive

7.5 Whether environmental audit was conducted?

Yes No

7.6 Any other relevant information the institution wishes to add. (for example SWOT Analysis)

	 Increasing in strength of students Transparent academic policy. Motivation for career advancement 	
S.A.COLL		Pa

8. Plans of institution for next year

- Construction of Staff Room
- Completed construction of auditorium Hall.
- Encouraging the staff and students to take up research activity
- Improving a learning methodology by adopting advanced technology
- Encouraging the student to participate in the co-curricular, extra currigular activities

Name Prof S.G.Keshannavar

Name Dr A.R.Sajjan

Signature of the Coordinator, IQAC

Signature of the Chairperson, IQAC

ANNEXURE-I

Academic Calendar -2013-2014

Month	"Calendar of Events"
June-2013	* 3 rd Weak of June Re-Opening of the College

July-2013.	* Framing the admission Policy As per the Norms and direction
01.07.2013	of University.
to	* Form Comprising the Advisory Committee .
31.07.2013	* Preparing the Time Table Committee .
51.07.2015	* Skill Practice for the Above Start Games.
	* Constituting the Library Advisory Committee.
August 2012	* Conducting Committee the Induction function for Fresher's.
August-2013, 01.08.2013 to	* Preparation of Lessen Plan
31.08.2013	* Preparing the list of disable Students.
51.08.2015	* Celebration of Independence Day on 15.08.2013
~ .	* Conducting the First Test in IV th Week of August.
September-	* Inauguration of Cultural and Sports Activity.
2013,	* Teachers Day Celebration On 05.09.2013
01.09.2013	* Celebration of NSS Day .
to	* Inauguration of Ladies Association .
30.09.2013	* Conducting the II nd Internal Assessment Test in IV th Weak
	of September.
	* Celebration of Ganesh Chaturthi.
October-2013	* Conducting Internal Assignment & Preparing IA Marks sheet.
01.10.2013 to	* Celebration of Walmikhi Jayanthi
31.10.2013	* Odd Semester Last Working Day III rd Weak October.
November-	* Conducting Kanakadasa Jayanthi.
2013	* Conducting Examination of Odd Semester.
01.11.2013 to 31.11.2013	
December-	* III rd Weak of December Re Opening of Even Semester
2013,	* To Conduct Workshop On Placement & Job.
01.12.2013 to	* To Conduct One day workshop on Yoga.
31.12.2013	* To Conduct College Sports Tournament.
January-	* Conducting Special Classes for Students Learner and
2014,	Encourage to Care with the pace with other Students.
01.01.2014	* To Conducting Swami Vivekanand Jayanthi
to	* To Celebrate Republic Day Celebration on 26.01.2014.
31.01.2014	* To Conduct NSS Year Camp for One Weak.
February-	* Collecting Feed back from Students on Teachers.
2014	* To Organizing Study Tour for BA all programmes .
01.02.2014	* Arranging Free health Health Chech up Camp for Students,
to	Teaching And No Teaching staff.
28.02.2014	* Holding the Library Committee meeting for the effective
20.02.2014	function.
	* Conducting the I st Internal Test II nd Weak of Library.
March-2014,	* Organizing Tour by Agricultural marketing Students
01.03.2014	
	* To Conduct International Women's day Programme.
to	* To Organizing Alumni functions.
31.03.2014	* Farewell to the Final Year Students.
	* Preparing The Strategic Plan & IQAC for the Academic year.

	 * Conducting 2nd I A Test in the Last Weak of March. * Organizing Closing Function of Gymkhana & Cultural Function.
April-2014, 01.04.2014 to 30.04.2014	 * Celebration Ambedkhar Jayanthi * Mahaveera Jayanthi Celebration. * Last working day of Even Semester April in IIIrd Weak.
May-2014	

ANNEXURE-II (a)

ANALYSIS REPORT OF THE FEEDBACK FROM THE STUDENTS ABOUT TEACHERS DURING-2013-14

2 Prof. C G Hudedagaddi 8.4 8.3 8.6 8.0 8.7 8.3 8.2 7.9 8.8 8.7 3 Prof. S D Patil 8.6 8.7 8.9 8.4 8.2 8.1 8.1 8.2 8.3 8.4 4 Prof. S D Patil 8.6 8.7 8.9 8.2 8.1 8.1 8.2 8.3 8.4 4 Prof. S D Patil 8.6 8.7 8.9 8.2 8.1 8.4 8.6 8.9 5 Prof. B D Karadennvar 8.8 8.1 8.2 8.6 8.4 8.5 8.1 8.4 8.6 8.4 8.5 8.1 8.4 8.6 8.4 8.9 6 Dr. A K Nashi 8.2 8.5 8.4 8.4 8.6 8.2 8.4 8.5 8.1 8.4 8.5 8.1 8.4 8.5 8.1 8.4 8.5 8.1 8.4 8.5 8.1 8.4 8.5 8.1 8.4 8.5 8.1 8.4 8.5 8.1 8.2 8.1 8.7 <th>SI. No</th> <th>Name of the staff</th> <th>Knowledge base of the teacher (as perceived by you)</th> <th>Communication skills</th> <th>Sincerity/Commitment of the teacher</th> <th>Interest generated by the teacher</th> <th>Ability to interate course material with enironment/other issues, to proide a broader perspective</th> <th>Ability to integrates content with other courses</th> <th>Accessibility of the teacher in and out of the class</th> <th>Punctuality and Professionalism</th> <th>Teacher encouraged me to take responsibility for my skills and development</th> <th>This teacher provided efficient opportunities provided efficient opportunities for me practice my skills</th>	SI. No	Name of the staff	Knowledge base of the teacher (as perceived by you)	Communication skills	Sincerity/Commitment of the teacher	Interest generated by the teacher	Ability to interate course material with enironment/other issues, to proide a broader perspective	Ability to integrates content with other courses	Accessibility of the teacher in and out of the class	Punctuality and Professionalism	Teacher encouraged me to take responsibility for my skills and development	This teacher provided efficient opportunities provided efficient opportunities for me practice my skills
1 1		Dr. A R Sajjan										9.0
A Prof (Smt) G K Sarvamangala 8.2 8.2 8.4 8.4 8.5 8.9 8.2 8.1 8.6 8.9 5 Prof. B D Karadennvar 8.8 8.1 8.2 8.6 8.4 8.5 8.1 8.4 8.5 8.1 8.4 8.5 8.1 8.4 8.6 8.4 8.5 8.1 8.4 8.6 8.2 8.4 8.6 8.4 8.5 8.1 8.4 8.6 8.2 8.4 8.6 8.4 8.9 6 Dr. A K Nashi 8.2 8.5 8.4 8.4 8.5 8.1 8.2 8.7 8.5 8.4 8.6 8.2 8.4 8.9 7 Prof. S V Sankanoor 8.1 8.2 8.5 8.4 8.5 8.9 8.2 8.1 8.5 8.7 8.5 8.4 8.5 8.9 8.2 8.1 8.6 8.9 8.1 8.9 8.1 8.9 8.1 8.9 8.1 8.9 8.1 8.9 8.1 8.9 8.1 8.9 8.3 8.4 8.6 <t< td=""><td></td><td>Prof. C G Hudedagaddi</td><td></td><td></td><td></td><td></td><td></td><td></td><td></td><td></td><td></td><td>8.7</td></t<>		Prof. C G Hudedagaddi										8.7
1 Ar Gany C Bur Hamagan 1 A C 1 A C 1 A C 1 A		Prof. S D Patil										8.4
Instrument Instrument Instrument Instrument Instrument Instrument 6 Dr. A K Nashi 8.2 8.5 8.4 8.4 8.6 8.2 8.4 8.6 8.4 8.9 7 Prof. R S Nilagund 8.1 8.3 8.5 8.2 8.7 8.5 8.4 8.2 8.4 8.9 8 Prof. S V Sankanoor 8.1 8.3 8.7 8.5 8.6 8.3 8.5 9.1 8.5 8.7 9 Prof. A V Radder 8.2 8.5 8.4 8.4 8.5 8.9 8.2 8.1 8.6 8.4 8.5 8.1 8.6 8.4 8.5 8.1 8.6 8.4 8.5 8.1 8.4 8.6 8.4 8.9 10 Prof. A J Handi 8.2 8.5 8.4 8.4 8.6 8.4 8.9 8.1 8.1 8.4 8.6 8.4 8.9 11 Prof. S Kanthi 8.4 8.3 8.6 8.0 8.7 8.3 8.2 7.9 8.8 8.7 <td>4</td> <td>Prof (Smt) G K Sarvamangala</td> <td></td> <td></td> <td></td> <td>8.4</td> <td></td> <td></td> <td></td> <td></td> <td></td> <td>8.9</td>	4	Prof (Smt) G K Sarvamangala				8.4						8.9
7 Prof. R S Nilagund 8.1 8.3 8.5 8.2 8.7 8.5 8.4 8.2 8.4 8.9 8 Prof. S V Sankanoor 8.1 8.3 8.7 8.5 8.6 8.3 8.5 9.1 8.5 8.7 9 Prof. A V Radder 8.2 8.5 8.4 8.4 8.5 8.9 8.2 8.1 8.6 8.9 10 Prof. A J Handi 8.8 8.1 8.2 8.6 8.4 8.5 8.1 8.4 8.6 8.9 11 Prof. S H Kulkarni 8.2 8.5 8.4 8.4 8.6 8.2 8.4 8.6 8.4 8.9 12 Prof. S S Kanthi 8.4 8.3 8.6 8.0 8.7 8.3 8.2 7.9 8.8 8.7 13 Dr. A B Mangalure 7.8 8.1 7.9 7.6 8.3 8.5 7.9 8.1 8.9 8.3 14 Prof. M G Tuppad 8.0 8.1 8.2 8.4 8.6 8.0 8.4 8.5 </td <td>5</td> <td>Prof. B D Karadennvar</td> <td></td> <td></td> <td></td> <td>8.6</td> <td></td> <td></td> <td>8.1</td> <td>8.4</td> <td></td> <td>8.9</td>	5	Prof. B D Karadennvar				8.6			8.1	8.4		8.9
Instruction No. R. S. V. Magnad R. I R. I <thr. i<="" th=""> R. I <thr. i<="" th=""></thr.></thr.>	6	Dr. A K Nashi	8.2	8.5	8.4	8.4	8.6	8.2	8.4	8.6	8.4	8.9
Prof. A V Radder 8.2 8.5 8.4 8.4 8.5 8.9 8.2 8.1 8.6 8.9 10 Prof. A J Handi 8.8 8.1 8.2 8.6 8.4 8.5 8.1 8.4 8.5 8.1 8.4 8.5 8.1 8.4 8.6 8.9 8.2 8.1 8.6 8.9 11 Prof. A J Handi 8.8 8.1 8.2 8.6 8.4 8.5 8.1 8.4 8.6 8.4 8.5 8.1 8.4 8.6 8.4 8.9 8.1 8.2 8.6 8.4 8.6 8.4 8.9 8.1 8.2 8.4 8.6 8.4 8.9 8.1 8.1 7.9 8.8 8.7 8.5 8.1 8.2 7.8 8.5 8.1 8.2 7.8 8.5 8.1 8.2 7.8 8.5 8.1 8.2 7.8 8.5 8.1 8.2 7.8 8.5 8.1 8.2 7.8 8.5 8.1 8.5 8.1 8.6 8.4 8.4 8.6 8.4 8.4<	7	Prof. R S Nilagund	8.1	8.3	8.5	8.2	8.7	8.5	8.4	8.2	8.4	8.9
10 Prof. A J Handi 8.8 8.1 8.2 8.6 8.4 8.5 8.1 8.4 8.8 8.9 11 Prof. S H Kulkarni 8.2 8.5 8.4 8.4 8.6 8.2 8.4 8.6 8.4 8.9 12 Prof. S S Kanthi 8.4 8.3 8.6 8.0 8.7 8.3 8.2 7.9 8.8 8.7 13 Dr. A B Mangalure 7.8 8.1 7.9 7.6 8.3 8.5 8.1 8.2 7.9 8.8 8.7 14 Prof. M G Tuppad 8.0 8.1 8.2 8.0 8.3 8.5 7.9 8.1 8.9 8.3 15 Prof. K B Ilakal 8.1 8.2 8.2 8.4 8.8 8.3 8.4 8.6 8.0 8.4 16 Prof. M S Kulkarni 8.0 8.8 8.3 8.8 8.4 8.2 8.8 8.3 8.4 8.5 17 Prof. S G Keshannavar 8.2 8.3 8.0 8.1 8.0 8.1 8.5	8	Prof. S V Sankanoor	8.1	8.3	8.7	8.5	8.6	8.3	8.5	9.1	8.5	8.7
11 Prof. S H Kulkarni 8.2 8.5 8.4 8.4 8.6 8.2 8.4 8.6 8.2 8.4 8.6 8.2 8.4 8.6 8.7 12 Prof. S S Kanthi 8.4 8.3 8.6 8.0 8.7 8.3 8.2 7.9 8.8 8.7 13 Dr. A B Mangalure 7.8 8.1 7.9 7.6 8.3 8.5 8.1 8.2 7.8 8.5 14 Prof. M G Tuppad 8.0 8.1 8.2 8.0 8.3 8.5 7.9 8.1 8.9 8.3 15 Prof. K B Ilakal 8.1 8.2 8.2 8.4 8.8 8.3 8.4 8.6 8.0 8.4 16 Prof. M S Kulkarni 8.0 8.8 8.3 8.8 8.3 8.4 8.5 8.0 8.4 8.5 17 Prof. S G Keshannavar 8.2 8.3 8.0 8.1 8.0 8.1 8.5 8.0 8.0 8.4 18 Dr. M R Shivaram 8.4 8.1 8.5	9	Prof. A V Radder	8.2	8.5	8.4	8.4	8.5	8.9	8.2	8.1	8.6	8.9
12 Prof. S S Kanthi 8.4 8.3 8.6 8.0 8.7 8.3 8.2 7.9 8.8 8.7 13 Dr. A B Mangalure 7.8 8.1 7.9 7.6 8.3 8.5 8.1 8.2 7.9 8.8 8.7 14 Prof. M G Tuppad 8.0 8.1 8.2 8.0 8.3 8.5 7.9 8.1 8.9 8.3 15 Prof. K B Ilakal 8.1 8.2 8.2 8.4 8.8 8.3 8.4 8.6 8.0 8.4 16 Prof. K B Ilakal 8.1 8.2 8.2 8.4 8.8 8.3 8.4 8.6 8.0 8.4 16 Prof. K S Kulkarni 8.0 8.8 8.3 8.4 8.2 8.8 8.3 8.4 8.5 17 Prof. S G Keshannavar 8.2 8.3 8.0 8.1 8.0 8.1 8.5 8.0 8.4 8.5 18 Dr. M R Shivaram 8.4 8.1 8.5 8.2 8.3 8.9 8.8 8.6	10	Prof. A J Handi	8.8	8.1	8.2	8.6	8.4	8.5	8.1	8.4	8.8	8.9
13 Dr. A B Mangalure 7.8 8.1 7.9 7.6 8.3 8.5 8.1 8.2 7.8 8.5 14 Prof. M G Tuppad 8.0 8.1 8.2 8.0 8.3 8.5 7.9 8.1 8.9 8.3 15 Prof. K B Ilakal 8.1 8.2 8.2 8.4 8.8 8.3 8.4 8.6 8.0 8.4 16 Prof. K B Ilakal 8.1 8.2 8.2 8.4 8.8 8.3 8.4 8.6 8.0 8.4 16 Prof. M S Kulkarni 8.0 8.8 8.3 8.8 8.3 8.4 8.2 8.8 8.3 8.4 8.5 17 Prof. S G Keshannavar 8.2 8.3 8.0 8.1 8.0 8.1 8.5 8.0 8.0 8.4 18 Dr. M R Shivaram 8.4 8.4 8.9 8.8 8.7 9.0 8.9 8.7 8.8 8.9 19 Shri V S Patil 8.1 8.3 8.4 8.3 8.4 8.5 8.8	11	Prof. S H Kulkarni	8.2	8.5	8.4	8.4	8.6	8.2	8.4	8.6	8.4	8.9
14 Prof. M G Tuppad 8.0 8.1 8.2 8.0 8.3 8.5 7.9 8.1 8.9 8.3 15 Prof. K B Ilakal 8.1 8.2 8.2 8.4 8.8 8.3 8.4 8.6 8.0 8.4 16 Prof. K B Ilakal 8.1 8.2 8.2 8.4 8.8 8.3 8.4 8.6 8.0 8.4 16 Prof. K S Kulkarni 8.0 8.8 8.3 8.8 8.4 8.2 8.8 8.3 8.4 8.5 17 Prof. S G Keshannavar 8.2 8.3 8.0 8.1 8.0 8.1 8.5 8.0 8.0 8.4 18 Dr. M R Shivaram 8.4 8.4 8.9 8.8 8.7 9.0 8.9 8.7 8.8 8.9 19 Shri S B Goudar 8.4 8.1 8.5 8.2 8.3 8.9 8.8 8.6 8.4 8.8 20 Shri V S Patil 8.1 8.3 8.4 8.3 8.4 8.5 8.8 8.5	12	Prof. S S Kanthi	8.4	8.3	8.6	8.0	8.7	8.3	8.2	7.9	8.8	8.7
15 Prof. K B Ilakal 8.1 8.2 8.2 8.4 8.8 8.3 8.4 8.6 8.0 8.4 16 Prof. M S Kulkarni 8.0 8.8 8.3 8.8 8.4 8.2 8.8 8.3 8.4 8.5 17 Prof. S G Keshannavar 8.2 8.3 8.0 8.1 8.0 8.1 8.5 8.0 8.4 8.5 17 Prof. S G Keshannavar 8.2 8.3 8.0 8.1 8.0 8.1 8.5 8.0 8.4 8.5 18 Dr. M R Shivaram 8.4 8.4 8.9 8.8 8.7 9.0 8.9 8.7 8.8 8.9 19 Shri S B Goudar 8.4 8.1 8.5 8.2 8.3 8.9 8.8 8.6 8.4 8.8 20 Shri V S Patil 8.1 8.3 8.4 8.3 8.4 8.5 8.8 8.5 8.4 8.6 21 Shri V V Mygeri 9.0 8.4 8.5 8.3 8.7 9.0 8.9 8.7	13	Dr. A B Mangalure	7.8	8.1	7.9	7.6	8.3	8.5	8.1	8.2	7.8	8.5
16 Prof. M S Kulkarni 8.0 8.8 8.3 8.8 8.4 8.2 8.8 8.3 8.4 8.5 17 Prof. S G Keshannavar 8.2 8.3 8.0 8.1 8.0 8.1 8.5 8.0 8.0 8.4 18 Dr. M R Shivaram 8.4 8.4 8.9 8.8 8.7 9.0 8.9 8.7 8.8 8.9 19 Shri. S B Goudar 8.4 8.1 8.5 8.2 8.3 8.9 8.8 8.6 8.4 8.8 20 Shri V S Patil 8.1 8.3 8.4 8.3 8.4 8.5 8.8 8.6 8.4 8.8 21 Shri V S Patil 8.1 8.3 8.4 8.3 8.7 9.0 8.9 8.7 8.8 22 Prof(Smt) L C Hiremath 8.4 8.4 8.9 8.8 8.7 9.0 8.9 8.7 8.8 8.6 8.4 8.6 23 Prof. S V Savanur 8.4 8.1 8.5 8.2 8.3 8.9 8.8	14	Prof. M G Tuppad	8.0	8.1	8.2	8.0	8.3	8.5	7.9	8.1	8.9	8.3
17 Prof. S G Keshannavar 8.2 8.3 8.0 8.1 8.0 8.1 8.5 8.0 8.4 18 Dr. M R Shivaram 8.4 8.4 8.9 8.8 8.7 9.0 8.9 8.7 8.8 8.9 19 Shri. S B Goudar 8.4 8.1 8.5 8.2 8.3 8.9 8.8 8.7 9.0 8.9 8.7 8.8 8.9 19 Shri. S B Goudar 8.4 8.1 8.5 8.2 8.3 8.9 8.8 8.6 8.4 8.8 20 Shri V S Patil 8.1 8.3 8.4 8.3 8.4 8.5 8.8 8.3 8.9 8.8 21 Shri V V Mygeri 9.0 8.4 8.5 8.3 8.7 9.0 8.9 8.7 8.8 8.6 8.4 8.6 22 Prof(Smt) L C Hiremath 8.4 8.4 8.9 8.8 8.7 9.0 8.9 8.7 8.8 8.9 23 Prof. S V Savanur 8.4 8.1 8.5 8.2	15	Prof. K B Ilakal	8.1	8.2	8.2	8.4	8.8	8.3	8.4	8.6	8.0	8.4
18 Dr. M R Shivaram 8.4 8.4 8.9 8.8 8.7 9.0 8.9 8.7 8.8 8.9 19 Shri. S B Goudar 8.4 8.1 8.5 8.2 8.3 8.9 8.8 8.6 8.4 8.8 20 Shri V S Patil 8.1 8.3 8.4 8.3 8.4 8.3 8.9 8.8 8.6 8.4 8.8 20 Shri V S Patil 8.1 8.3 8.4 8.3 8.4 8.5 8.8 8.3 8.9 8.8 21 Shri V V Mygeri 9.0 8.4 8.5 8.3 8.7 9.0 8.9 8.7 8.8 8.6 22 Prof(Smt) L C Hiremath 8.4 8.4 8.9 8.8 8.7 9.0 8.9 8.7 8.8 8.9 23 Prof. S V Savanur 8.4 8.1 8.5 8.2 8.3 8.9 8.8 8.4 8.8 24 Prof. G G Koti 8.1 8.3 8.4 8.3 8.4 8.5 8.8 8.3	16	Prof. M S Kulkarni	8.0	8.8	8.3	8.8	8.4	8.2	8.8	8.3	8.4	8.5
19 Shri S B Goudar 8.4 8.1 8.5 8.2 8.3 8.9 8.8 8.6 8.4 8.8 20 Shri V S Patil 8.1 8.3 8.4 8.3 8.4 8.5 8.8 8.3 8.9 8.8 21 Shri V S Patil 9.0 8.4 8.5 8.3 8.7 8.6 8.8 8.5 8.4 22 Prof(Smt) L C Hiremath 8.4 8.4 8.9 8.8 8.7 9.0 8.9 8.7 8.8 8.9 23 Prof. S V Savanur 8.4 8.1 8.5 8.2 8.3 8.9 8.8 8.6 8.4 8.8 24 Prof. G G Koti 8.1 8.3 8.4 8.3 8.4 8.5 8.8 8.3 8.9 8.8	17	Prof. S G Keshannavar	8.2	8.3	8.0	8.1	8.0	8.1	8.5	8.0	8.0	8.4
20 Shri V S Patil 8.1 8.3 8.4 8.3 8.4 8.5 8.8 8.3 8.9 8.8 21 Shri V V Mygeri 9.0 8.4 8.5 8.3 8.7 8.6 8.8 8.5 8.4 8.6 22 Prof(Smt) L C Hiremath 8.4 8.4 8.9 8.8 8.7 9.0 8.9 8.7 8.8 8.9 23 Prof. S V Savanur 8.4 8.1 8.5 8.2 8.3 8.9 8.8 8.6 8.4 8.8 24 Prof. G G Koti 8.1 8.3 8.4 8.3 8.4 8.5 8.8 8.3 8.9 8.8	18	Dr. M R Shivaram	8.4	8.4	8.9	8.8	8.7	9.0	8.9	8.7	8.8	8.9
21 Shri V V Mygeri 9.0 8.4 8.5 8.3 8.7 8.6 8.8 8.5 8.4 8.6 22 Prof(Smt) L C Hiremath 8.4 8.4 8.9 8.8 8.7 9.0 8.9 8.7 8.8 8.9 23 Prof. S V Savanur 8.4 8.1 8.5 8.2 8.3 8.9 8.8 8.6 8.4 8.8 24 Prof. G G Koti 8.1 8.3 8.4 8.3 8.4 8.5 8.8 8.3 8.9 8.8	19	Shri. S B Goudar	8.4	8.1	8.5	8.2	8.3	8.9	8.8	8.6	8.4	8.8
22 Prof(Smt) L C Hiremath 8.4 8.4 8.9 8.8 8.7 9.0 8.9 8.7 8.8 8.9 23 Prof. S V Savanur 8.4 8.1 8.5 8.2 8.3 8.9 8.8 8.6 8.4 8.8 24 Prof. G G Koti 8.1 8.3 8.4 8.3 8.4 8.5 8.8 8.3 8.9 8.8	20	Shri V S Patil	8.1	8.3	8.4	8.3	8.4	8.5	8.8	8.3	8.9	8.8
23 Prof. S V Savanur 8.4 8.1 8.5 8.2 8.3 8.9 8.8 8.6 8.4 8.8 24 Prof. G G Koti 8.1 8.3 8.4 8.3 8.4 8.5 8.8 8.3 8.9 8.8	21	Shri V V Mygeri	9.0	8.4	8.5	8.3	8.7	8.6	8.8	8.5	8.4	8.6
24 Prof. G G Koti 8.1 8.3 8.4 8.3 8.4 8.5 8.8 8.3 8.9 8.8	22	Prof(Smt) L C Hiremath	8.4	8.4	8.9	8.8	8.7	9.0	8.9	8.7	8.8	8.9
	23	Prof. S V Savanur	8.4	8.1	8.5	8.2	8.3	8.9	8.8	8.6	8.4	8.8
25 Prof C M Hulambi 9.0 8.4 8.5 8.3 8.7 8.6 8.8 8.5 8.4 8.6	24	Prof. G G Koti	8.1	8.3	8.4	8.3	8.4	8.5	8.8	8.3	8.9	8.8
	25	Prof. C M Hulambi	9.0	8.4	8.5	8.3	8.7	8.6	8.8	8.5	8.4	8.6

ANNEXURE-II (b)

ANALYSIS REPORT OF THE FEEDBACK FROM THE ALUMNI ABOUT COLLEGE DURING 2013-2014.

Samples	Very good	Good	Average	Poor	Total
College Environment	8.2	4.3	3	1	16.5
Quality of Teacher's	8.2	4	2.5	1	15.7
College Infrastructrure	8.1	4.3	1.5	1	14.9
College Cultural Activities	6	4	3	1	14
Seminars, Conferences, Management Fest	5	3.5	2.5	1	12
College Sports	7	4	1.3	1	13.3
Overall Performance of students	8	2.5	2.1	1	13.6
Total	50.5	26.6	15.9	7	100

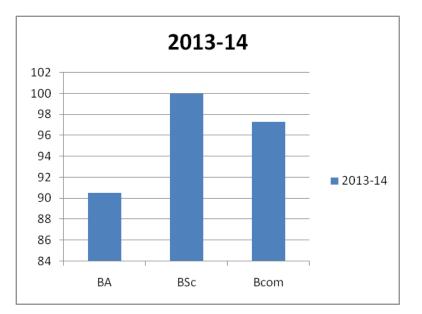
ANNEXURE-II (c)

ANALYSIS REPORT OF THE FEEDBACK FROM THE PARENTS ABOUT COLLEGE. DURING THE YEAR 2013-2014.

Samples	Very Good	good	Average	Poor	Total
College Environment	8	5	2	1	16
Qulity of Teachers	8.4	4	2	1	15.4
College Infractructure	8.5	4	2	1.3	15.8
College Cultural Activities	6	4	2.2	1.5	13.7
Seminars, Conferences, Managrment Fest	7	4	2	1	14
College Sports	6	2.5	1.5	1	11
Overall Performance of Students	8	4	2	2	16
Total	51.9	27.5	13.7	8.8	100

ANNEXURE-II (d) FINAL YEAR RESULT ANALYSIS OF BA, BSc and B.Com

Acdemic Year	BA	BSc	Bcom
2013-14	90.51	100	97.26



ANNEXURE-III

BEST PRACTICES - 1

Title of the practice : Student support and progression

Objective of the practice: The main objective of mentoring classes is to go beyond academics and prepare our students to face the challenges in real life and be employable.

The context: Faculty members divide students according to their competence and every student is given attention and extracurricular activities. This will enable them to develop and enhance their teaching abilities, Practical experience and exposure.

The Practice:

- * Faculty members counsel students.
- * Students are given career guidance as well as job opportunities
- * Programmes for skill development and overall personality development.

Evidence of success:

- * Most of our students are working in reputed corporate companies.
- * Colleges have employed our students as faculty.
- * Public figures in the field of event mangers, police departments, etc.

Problems encountered and Resources Required:

- * Time constraint
- * Lack of information.

BEST PRACTICES - 2

Title of the practice : Adoption Programme

Objectives of the practice

- * To support meritorious students
- * To retain and inculcate culture in our students.
- * To be sensitive to the society.

Context

Students with outstanding academic performance and cultural activities are helped and encouraged for their achievements. These students are given support from the institution. **Practice**

Practice

Students are selected based on their performance both in sports and cultural activities. Such students are given free education and residential facilities. Maximum of their needs are taken care by the institution.

Evidence of success

- * The students helped by the college are well placed.
- \ast Have participated in various events and competitions at university, national .
- . and International level.
- * Most our students are placed in reputed institution and companies.